

December 2020 Answer Sheet

Welcome to Puzzled Pint!

Toniaht

- We're here to help! This is not a competitive event. Ask the Game Control volunteers (GC) for hints as often as you'd like. The goal is to have fun, not to be frustrated!
- If your location is running virtual, go to the location page (linked on puzzle download page) and find out how to contact your local GC.
- If you are collaborating online with your teammates: There is a Google Sheet this month! Download and make your own copy to collaboration on line together. It can be found on the page where you downloaded the puzzles.

The Puzzles

- · Each puzzle will solve to a short word or phrase. How? That's for you to discover.
- Need a code sheet or solving resources? Check out the Resources page on Puzzled Pint's webpage: http://www.puzzledpint.com/resources/
- You can use anything to help solve: Use your phone; the internet is fair game! Think your brother might have an insight? Give him a call!
- · While each month has a theme, you need no special knowledge of the theme to solve.

About Puzzled Pint

- · How did tonight go? Email us at Feedback@puzzledpint.com
- We're an all-volunteer organization.
 - Help us run locally: Talk with Game Control about how you can volunteer.
 - Help us run globally: https://www.patreon.com/PuzzledPint

Puzzle Answers		
Who got what		
A Dolorous Din		
Evermean		
Least of a Feast		
Meta: Grinch in a Pinch		
Team Name:	Start Time:	
Team Size:	End Time:	



Intro (Not a Puzzle!)

© 2020 CC BY-NC-SA Intl. 4.0 Jimmy Chang (Los Angeles, CA/USA)

The gifts are missing! The tree's bare as can be!

The table is empty and the carols, off-key!

Who could have done this, this unspeakable sin,

And ruined Whoville's Christmas before it could begin?

Why, we have the suspect, he's already been pinched. Who else could it be but the deplorable GRINCH!

Listen to him deny it, that green ne'er-do-well:
"IT WASN'T ME!" he shouts through the bars of his cell.
"Someone's set me up, besmirched my good name!
I swear three times on my heart - I'VE BEEN FRAMED!"

The Grinch, innocent? Someone so vile and uncouth?

And yet, what if...what if he's telling the truth?

Let's examine the facts and follow the leads,

And catch the true villain behind these misdeeds!





Who Got What

(Page 1 of 2)

© 2020 CC BY-NC-SA Intl. 4.0 Jimmy Chang (Los Angeles, CA/USA)

Twas Christmas morning! When Who girls and Who boys
Wake to open their gifts and unbox their toys.
But this year, I fear, might be sadder than most,
Sadder than an old piece of leftover roast.

For they opened their gifts - and what a sorry affair!

This wrapping paper was wrapping nothing but air!

These boxes were empty, it couldn't be plainer;

Someone had taken the gifts and left their containers!

But perhaps you can help and save the day,
By rebuilding each gift in the following way:
Each gift belongs to a Who (but which Who, who knows).
You can find their gift tags strewn about down below.
Put each name "in" a container (though jumbled a bit),
To make a new word that reveals the original gift!

Here's an example, so you don't have to guess: In a GLASS for NED can be found GLADNESS! Solve this puzzle to answer without bluffing -What might some of these gifts end up becoming?





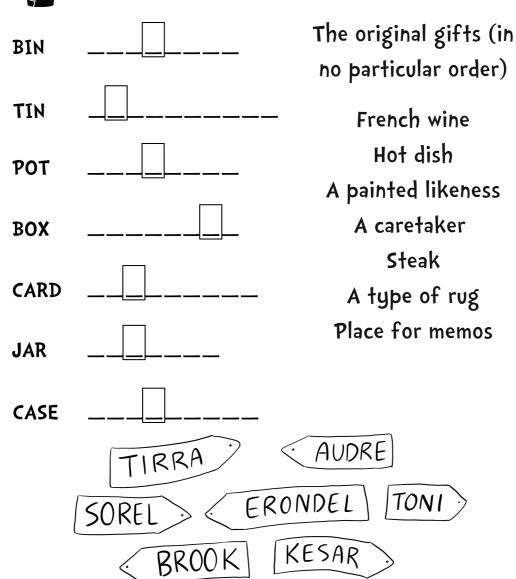




Who Got What

(Page 2 of 2)

© 2020 CC BY-NC-SA Intl. 4.0 Jimmy Chang (Los Angeles, CA/USA)





Puzzled A Dolorous Din



© 2020 CC BY-NC-SA Intl. 4.0 Jimmy Chang and Chelsea Cullen (Los Angeles, CA/USA)



Add another crime to the Christmas crook's wrongs:
The thief's gone and ruined all of Whoville's songs!
Their carols are off-kilter, off-beat and off-key,
It's complete and utter cacophony!
Work through the tunes to *hear* the sounds underneath,
And learn the item of note taken by the thief!

Legend:

: 1 count rest

= : whole measure rest

= 1 count note

= 2 count note





Evermean

(Page 1 of 2)

© 2020 CC BY-NC-SA Intl. 4.0 Jimmy Chang (Los Angeles, CA/USA)

The tree's been pilfered! It's been stripped all a-bare,
Not a bauble or whatzit or googaw hangs there.
Good thing we have more trinkets to put on this pine,
But the Whos have some thoughts about festive design...

Follow the rules below to redress this tree, And then put your mind to a new mystery! With the baubles back up, please help us diagnose -What kind of ornament does the culprit hate most?

You won't find them here, but perhaps if you try, You'll find the answer twinkling down from on high.

Rules for Festive Design

1. There are four types of ornaments: Stars \diamondsuit , Circles \bigcirc , Diamonds \diamondsuit , and Canes 2 . Of each, there are exactly 5 Stars, 4 Circles, 6 Diamonds, and 5 Canes to be placed on this tree.
Ornaments are placed at spots , and a spot is connected to another spot if there is a line running between them.
Additionally, there are two other kinds of decoration:

- 2. Garlands always connect two of the same type of ornament. Conversely, any ornament which is connected to another ornament of the same type MUST be connected by a garland.
- 3. Lights are always connected to a Circle at one or the other end.
- 4. Every Circle is directly connected to at least one Star.
- 5. Every Diamond must be connected to a Cane lower than it, and every Cane must be connected to a Diamond higher than it.
- 6. Canes are *never* connected to each other.
- 7. Stars can only be placed at spots connected to all three of the other ornament types.

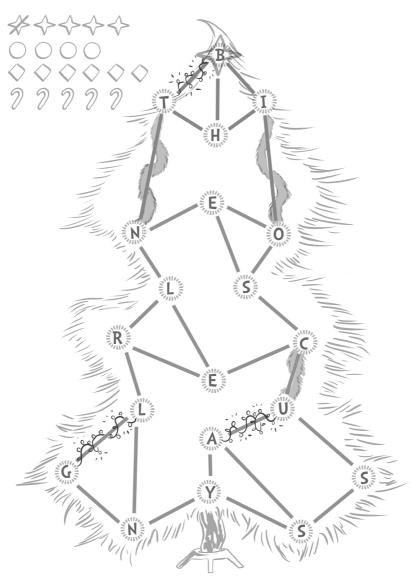
To get you started, the first Star has been placed at the top of the tree (as is proper).



Evermean

(Page 2 of 2)

© 2020 CC BY-NC-SA Intl. 4.0 Jimmy Chang (Los Angeles, CA/USA)





Puzzled Least of a Feast



Start with some

BREAD Lay out a wide span. Trim. Trim again. Serve.

December 2020

© 2020 CC BY-NC-SA Intl. 4.0 Jimmy Chang (Los Angeles, CA/USA)

nautical vessels. Chop. Serve.

PIE Collect some laboratory tools used for transferring liquids. Strain. Trim once; you should now have a Dutch painter in your bowl. Trim again. Serve.

SALMON

SUPPER

Take an edible nut. Trim, then add 1 tsp of salt. Serve.

Tip: if you're ever running low on the starting ingredient, simply add 7 tsp of salt to it and you'll have more!

PECAN

Carefully catch a striped predator, and ROasT for 22 minutes. Serve.

Tip: due to the Maillard reaction, roasting is a process that transforms every part of a dish. When roasting, be sure to rotate every element of an ingredient so that it evenly cooks by the appropriate amount. Be sure not to roast anything for too long, however; if you take the PECAN and roast for another 4 minutes, you'll end up with a very angry beast again!

Feel self-satisfied. SALAD

Chop, then stir. Serve. 15 minutes. Serve. Begin with pasta. Chop, then roast for 3 minutes. Bread the result, then roast for another

Tip: breading involves wrapping something in "dough"! (Or at least the kind that Rachael "Re" would use)

Start with something excellent! $ig|_{Tip: \; extbf{stirring} \; \circ_{nl_Y}}$ Add 3 (or 4!) tsp of pepper. affects the ends of an Serve ingredient.

Tip: boiling heats up air in an

ingredient until it bubbles! angredient until it pupples:

Boil BAIT to get some footwear!

Tip: if you need a utensil for this dish, add 2 tsp of pepper to something happening promptly.

NOODLE

Start with a hair color. Chop. Trim. Stir; take what remains, and mix with a sung poem. Serve.

Tip: the order you mix things matters; mixing MN and AE will result in long hair, while mixing AE and MN will result in an exclamation.

It's no surprise the feast was ruined as well (Though stolen or eaten, one couldn't quite tell). This was the full menu, save for one dish: What holy plate was left off the list?

To the left are a number of recipes, each containing one or more cooking instructions in bold. Every recipe starts with a one-word ingredient.

The answer to this puzzle is the name of the final recibe.

Start with CHEESE. Chill. Trim, then chop. Stir and chop again. Boil, then place in oven to roast for 21 minutes. Once complete, add 1 tsp of pepper to the dish, then roast again for 5 minutes. Add 5 tsp of salt, then set aside.

Next, take a MELON. Chop, then roast for 18 minutes. Bread the dish, and strain it before roasting it for another 8 minutes. Stir once, trim, then roast for 12 minutes.

Taking the first dish that you set aside, $\ensuremath{\text{mix}}$ with the second dish and roast for a final 12 minutes. Serve.

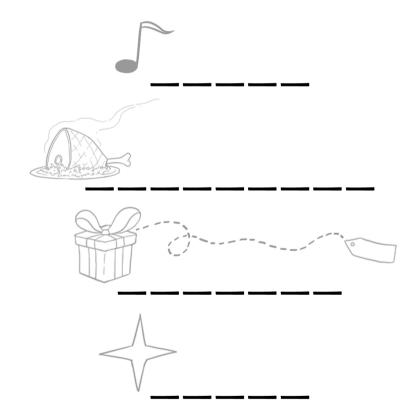


Grinch in a Pinch

© 2020 CC BY-NC-SA Intl. 4.0 Jimmy Chang (Los Angeles, CA/USA)

This is it, we've gathered all the clues,
Now we identify the culprit to accuse!
Was it the Grinch? Though he may be shifty,
Draw your connections and uncover the guilty!

2	_HU_	1	Drink quickly
1	_ R1 _	2	Morbid
3	$_{\sf ND}_{\sf L}$	2	Erase
1	$_{RA}_{L}$	2	Stuff
4	_ EA _	3	Edible seed
1	_01_	2	Wind up
2	$_{\mathtt{RB}_{\mathtt{L}}}$	3	Spheres
3	$_{\sf ND}_{\sf L}$	4	Finishes





The Digging-est Dog

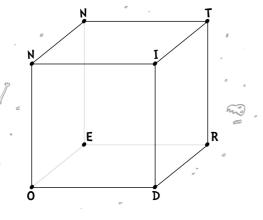
(Page 1 of 2)

© 2020 CC BY-NC-SA Intl. 4.0 Jimmy Chang (Los Angeles, CA/USA)

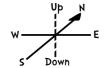
Why did he do it? Why did Max frame
The Grinch with all of this undeserved blame?
Max isn't telling (aside from a growl and a bark),
But good news! No need to be left in the dark:
We've found the stolen goods, buried very near,
And maybe buried with them, the answer is here!
Trace his path through the dirt - you can do it, detective,
Although you may need a change of perspective!

These cubes represent the volumes of dirt in which Max hid his stolen goods. The cubes are comprised of lettered points, which either sit on an edge of the cube or on one of the cube's faces (as indicated by a diamond).

For each cubic volume of dirt, Max starts at one of the lettered points. When digging through the dirt, Max always moves in a straight line from point to point, and only in the cardinal directions (N, S, E, W) and up or down, as indicated by the compass rose. Max never returns to a point that he's already visited.



This was left without a dip

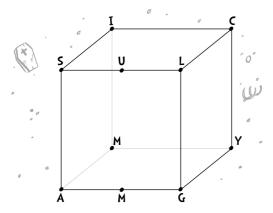




Puzzked The Digging-est Dog

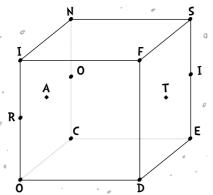
(Page 2 of 2)

© 2020 CC BY-NC-SA Intl. 4.0 Jimmy Chang (Los Angeles, CA/USA)

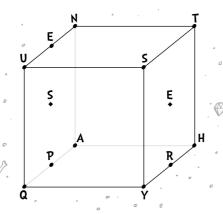


This was missing something key

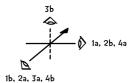
_ _ _ _ _



These were torn limb from limb



And these were all empty





Meta-Meta My Hope For 2021

This year, instead of a vision, all I have is hope. Jan 2020: A GAME OF CAT AND TOUCHSCREEN Feb 2020: WHO WANTS ANOTHER ROUND Mar 2020: STOLE Apr 2020: ALCHEMIST May 2020: WHO'S FINISHED? YOU IS WHO Jun 2020: WORLDS COLLIDE Jul 2020: HOLD A PUZZLE, RAISE A PINT, AND GIVE A CHEER Aug 2020: CAKE Sep 2020: TOP BILLING Oct 2020: JUST ONE MORE TRIP AROUND THE SUN Nov 2020: THE SISTER DID IT Dec 2020: X + Y + Z = W[Six letters] [Four letters] (August) [Three letters] [Seven letters] [Two letters] [Five letters]